

Kurdistan Region Government Ministry of Higher Education and Scientific Research Erbil Polytechnic University



Module (Course Syllabus) Catalogue

2021-2022

College/ Institute	Erbil Technical Engineering College		
Department	Highway Engineering Department		
Module Name	Asphalt Technology		
Module Code	AST303		
Degree	Technical Diploma Bachelor		
	High Diploma	Master PhD	
Semester	3 rd		
Qualification	Master degree		
Scientific Title	Assistant Lecturer		
ECTS (Credits)	6		
Module type	Prerequisite Core * Assist.		
Weekly hours	7		
Weekly hours (Theory)	(3) hr Class	(162) Total hrs Workload	
Weekly hours (Practical)	(2) hr Class + 2		
	groups		
Number of Weeks	16		
Lecturer (Theory)	Bafreen Chalabi Zero		
E-Mail & Mobile NO.	bafrin.chalabi@epu.edu.iq/0750 451 42 14		
Lecturer (Practical)	Bafreen Chalabi Zero		
E-Mail & Mobile NO.			
Websites			

Course Book

Course Description	The Asphalt Technology has divided into two parts, theoretical and laboratory parts. Theoretical Surveying lectures will help students to learn and easily recognize of the Asphalt Technology such as. Classification and sources, Manufacturing method, Fractural compounds, Rheological properties, Paving materials, Paving requirements, Mineral aggregate, Mixture volumetric analysis, Asphalt mix design methods and HMA manufacturing plants.				
Course objectives	The main goal of this module is to provide a good understanding of the asphalt materials and processes used in design and manufacturing asphalt pavement. Likewise, it aims to illustrate the emerging role of recent developments in the context of distresses by improving characteristics of the mixture as follows: identifying potential and complex material behaviors. Additionally, this module appreciates the role of modification techniques with in polymer modified bitumen (PMB) and its consequences.				
Student's obligation	 The students should be a viable during lecture time table when the student absent more Than the allowed hours the student will be dismissed. Students should be doing quizzes, practical reports, seasonal tests and final exams in order to able to collect required mark to success. All students are required to fulfil the following requirements: Attendance Participation in problem solving and class activities Doing homework Participation in exams Conducting projects Presenting seminars Preparing reports 				
Required Learning Materials	During lecturing the data show is used for showing lecture notes using power point program while the white board is used for explanation, tutorial videos and solving problems.				
		Task	Weight (Marks)	Due Week	Relevant Learning Outcome
	Раре	er Review		Depending on activity given	Each activity will give storm braining and additional knowledge to the subject
		Homework	5%		
Evaluation	Assi	Class Activity	2%		
	Assignments	Report Seminar Essay Project	10%		
	Quiz		8%		

			Г	
	Lab.	10%		
	Midterm Exam (Theory)	10%		
	Midterm Exam (Pract.)	15%		
	Final Exam(thr)	20%		
	Final Exam(pract.)	20%		
	Total	100%		
Specific learning outcome:	One basic and very important objective of study Asphalt Technology is: The Asphalt Technology lectures will help students to learn and easily recognize of the Asphalt, which it is relate to all of the highway engineering especially for pavement design.			
Course References:	 Thom, N.H. (2008) 'Principles of Pavement Engineering', Thomas Telford. The Shell Bitumen Handbook', Thomas Telford, 2003. Lavin, P. G. (2003) Asphalt Pavements: Apractical guide to design, production and maintenance for engineers and architects. 1st edn. London: Spon Press. Robinson, H. L. (2004) 'Polymers in Asphalt'. Rapra Review Report 15 (11), 23-29. Mallick, R. B. and El-Korchi, T. (2013) 'Pavement Engineering Principles and Practice', CRC Press. Huang, Y. H. (2012) 'Pavement Analysis and Design', 1st edn. USA: Pearson. Nicholas J. Garber and Lester A. Hoel." Traffic and Highway Engineering", Fourth Edition. Yoder; E. J. and M. W. Witczak, "Principles of Pavement Design", A Wiley-Interscience Publication, John Wiley & Sons Inc., U.S.A., 1975. Yaug H. Huang, "Pavement Analysis and Design", Prentic Hall Inc., U.S.A., 1993. "AASHTO Guide for Design of Pavement Structures 1993", AASHTO, American Association of State Highway and Transportation Officials, U.S.A., 1993. Oglesby Clarkson H., "Highway Engineering", John Wiley & Sons Inc., U.S.A., 1975. 			
Course topic (Theory)	cs	Week	Learning Outcome	
Introduction to Asphalt 1 Production Lea		 Be informed to a historical background with some definitions and Classifications. Learn about different types of binders used in asphalt pavement construction. Learn the steps of Refinery Process of Crude Oil Distillation particularly asphalt production. 		
Fractional Compounds of Bitumen and Temperature Susceptibility and Gradation of Bituminous Binders		2	 Understand the chemical composition of bitumen Learn about the determination of important characteristics of bituminous binders which affect pavement performance. Learn how temperature susceptibility of bitumen can be worked out. Learn how temperature susceptibilityof bitumen can be worked out. Learn how pavement grade bitumens are produced 	

Rheological Properties of Bitumen: Viscoelastic Behaviour and Simple Mechanical Modeling and Hot Mix Asphalt (HMA) Types, Mechanical Properties & Performance Tests	3	 Learn about the determination of important characteristics of bituminous binders which affect pavement performance, depending on the different simple mechanical models. Appreciate the bitumen behavior and its mechanical properties of mixtures and their performance in several performance tests Learn about the different typical asphalt mixes and their characteristics which may affect pavement performance, depending on their components.
Mineral Aggregate Used in Asphalt Mixes And Hot Mix Asphalt (HMA) Volumetric Properties and Analysis	4 5	 Learn about the types & sources of paving aggregates Learn about the relevance of different properties of these aggregates for pavement performance and their determination Learn about mineral aggregates (coarse & fine) used in asphalt mixes and their gradations as well as calculations. Learn importance of the HMA volumetric properties and terms for mix design stand point (including performance) and field construction standpoint. Understand the important factors which can influence key mass-volume relationships and calculations.
Mixture Design And Flexibale Pavement Distresses	6 7	 Develop the essential understanding of flexible pavement deteriorations. Appreciate that there has to be a decent understanding of why do asphalt defects occur. Learn about the diverse types of distresses, concept of their causes and cures. Learn about the principal procedure and concept used in Marshall design method . Appreciate the fundamental advantages and disadvantages of Marshall design method compared with its equivalent and recent methods of design.
Hot Mix Asphalt (HMA) Production and Placement and Superpave Mix Design: Performance Grade (PG) Asphalt Binder	8 9 10	 Develop an essential understanding and requirements of the HMA production, delivery/transport, placement and compaction. Learn different types of HMA plants and their configurations. Develop an essential understanding including the requirements and main considerations of Performance graded asphalt (PG). Learn superpave binder specifications & selections with respect to temperature and its associated new testing system. Learn the main understanding of aging process undertaken on bitumen.

Performance of Polymer Modified Bitumens (PMBs) And Use of recycled materials in road construction	11 12	 Develop the essential understanding of PMBs Appreciate the need for Modified Asphalts Learn the classification and their chemical & physical composition Learn that polymers can change the characteristics of bitumen dramatically at low modification levels reducing the amount of waste sent to landfill, reducing illegal dumping and littering, reducing the greenhouse gas emissions generated by the production of new materials and the disposal of waste materials, reducing our reliance on non-renewable resources, and developing a circular economy where materials are continually reused in their highest and best use.
Practical Topics	Week	Learning Outcome
1. Specific Gravity Test	1	Specific Gravity Test of Bitumen is determining the specific gravity of bitumen which one of the fundamental properties of bitumen. It can therefore be used in the classification of bitumen binders used for pavement construction.
 Penetration Test Softening Point Test 	2	 The softening point is also an indicative of the tendency of the material to flow at elevated temperature encountered in service. For calculate the penetration index (PI) of the grade asphalt.
4. Ductility Test	3	 The test is believed to measure the adhesive property of bitumen and its ability to stretch. This test is intended to determine the
5. Flash and Fire Points Test	4	 temperature to which the materials may be heated safety for construction purpose. The flash point test is sometimes used to determine the existence of impurities like gasoline or kerosene in the materials.
 6. Viscosity Test Saybolt-Fural Viscosity Test Kinematics Capillary Viscosity Test 	6	To determine the viscosity of bitumen
7. Loss of Heating TestThin Film Oven TestRolling Thin Film Oven Test	8	Short term aging of asphalt.
8. Los Angeles Abrasion Value of Aggregate Test	9	• Abrasion test is carried out to test the hardness property of aggregates.

		The size distribution is often of critical
9. Sieve Analysis (Gradation)Test	10	importance to the way the material performs in use.
10. Mix Design Test	11 12	 To prepare standard specimens of asphalt concrete for measurement of stability and flow in the Marshall apparatus. To determine density, percentage air voids, and percentage of aggregate voids filled with binder. To find the optimum binder content in the mix.

Questions Example Design

All questions are numerical and problem-solving types. An example of a question paper and its solutions are attached at the end of this file.

Extra notes: Students can use internet for more explanation and getting extra examples.

External Evaluator

I confirm that all syllabuses given in the attached course book is sufficient to covers required subjects, areas and titles needed for students.



ث.ي.د فار س حممد جاسم

Examinations (question design), Sample of Exam:

Ministry of Higher Education		Class: Second
& Scientific Research	EPU	Subject: Asphalt Tech.
Erbil Polytechnic University		Time : 2 hrs.
Erbil Technical Engineering College		Date : 24/1/2021
Civil Engineering Department	2020 - 2021	Code: AST305
Note:	Final Examination	1 st Attempt

Theoretical part

Question 1

For the figure shown below, drive an expression representing the result of viscoelastic response of the bitumen after applying creep stress on it? Explain each step in your answer.

Question 2

- A. What are the reasons of aggregate blending from different stockpiles? Explain its methods and required formula.
- B. Explain what is meant by the terms curing when referring to cutbacks? List their types and solvent used for each. Write the properties of the one that its recommended for aggregates having more than 20% fine aggregate.

Question 3

- A. Explain the main properties of stone Mastic Asphalt (SMA)? Show its composition in a diagram.
- B. Explain briefly with the aid of diagram, the main steps of crude oil fractional distillation process, in which bitumen is produced and explain the term Bottom of the Barrel.

Question 4

For the sample of tested bitumen that has frequency of 10HZ and initial penetration of 40 mm. Determine the stiffness of the bitumen for a specific road if the interested temperature is 25°c?

Pr= 0.65*Pi ; t=1/v or t =1/f

SPi= 98.4-26.35log10Pi; SPr= 98.4-26.35log10Pr PIr= [(27log10Pi-21.65)/(76.35log10Pi-232.82)] Sb= 1.157 * 10-7*t-0.368*2.718-P.Ir*(SPr-T)5

Practical part

Question 1

Define the following mention: Ductility, Flash and Fire Point and Softening Point

Question 2

If Softening point equal to (45°C-55°C) and Penetration at 25°C, 100g, 5s equal

بەر ئو مبر انەئى دان نانادى جۆرى و منمان مەخشىن Directorate of Quality Assurance and Accreditation

25 Marks on in a diagr

25 Marks

5 Marks

25 Marks

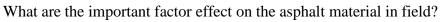
25 Marks

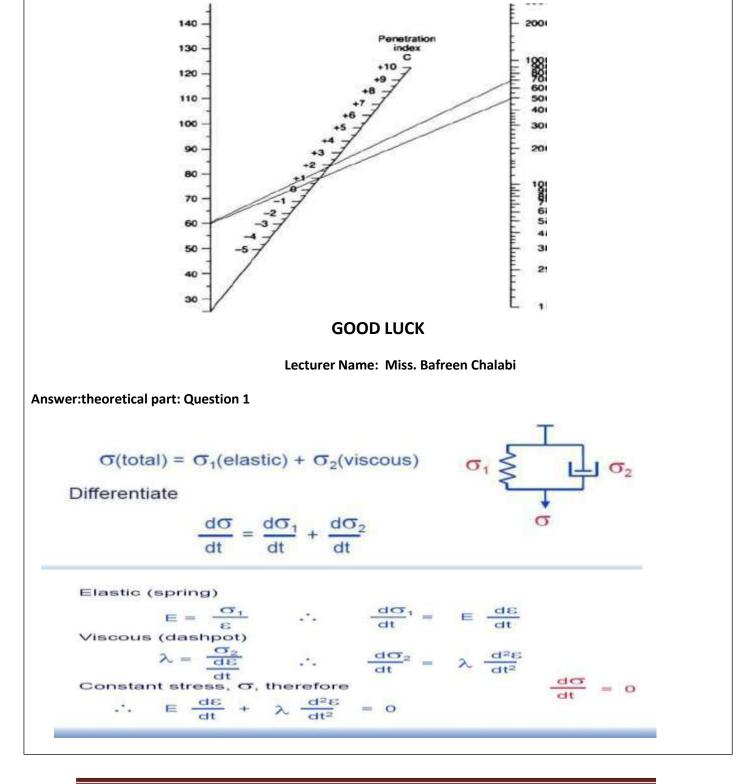
5 Marks

to (60-70) find the Penetration Index by Graph and equation after that comparison different between them?

Question 3

5 Marks





بەر ئو مبىر انەتى ىلىزانى جۆرى و مىمان مەخشىن Directorate of Quality Assurance and Accreditation

Solution of this differential equation

$$\varepsilon(t) = \varepsilon_0 (1 - e^{-\frac{Et}{\lambda}})$$

$$\tau = \frac{\lambda}{E}$$

$$\therefore \qquad \varepsilon(t) = \varepsilon_0 \left(1 - e^{-\frac{t}{\tau}}\right)$$

Divide by constant stress, σ , to obtain creep compliance, J.

 $J(t) = J(1 - e^{-\frac{t}{\tau}})$

Question 2

A. Reasons for Blending from Different Stockpiles

Obtain desirable gradation

Single natural or quarried material not enough

Economical to combine natural and process materials

Blending of Aggregate

Try and error method

```
General form aX1+bX2+cX3+dX4......= T
```

Where;

X1,X2,X3 are % passing or retaining from each type of aggregate on each sieve size.

a, b, c are unknown parameters for % passing or retaining; in which a+b+c=1

T is the specification limit (for 1st trial used midpoint)

Typical Asphalt Mixes – Stone Mastic Asphalt (SMA)

B. Application of Cutbacks

Curing is the evaporation of solvent from cutbacks

1. RC is recommended for surface dressing and patch work recommended with aggregates containing particularly no fine aggregates (passing 2.36mm sieve).

2.MC is recommended for aggregates having less than 20% fine aggregates.

3.SC is recommended for aggregates having more than 20% fine aggregates.

Question 3

A.•Gap grading; large stones form skeleton; the rest fill the voids

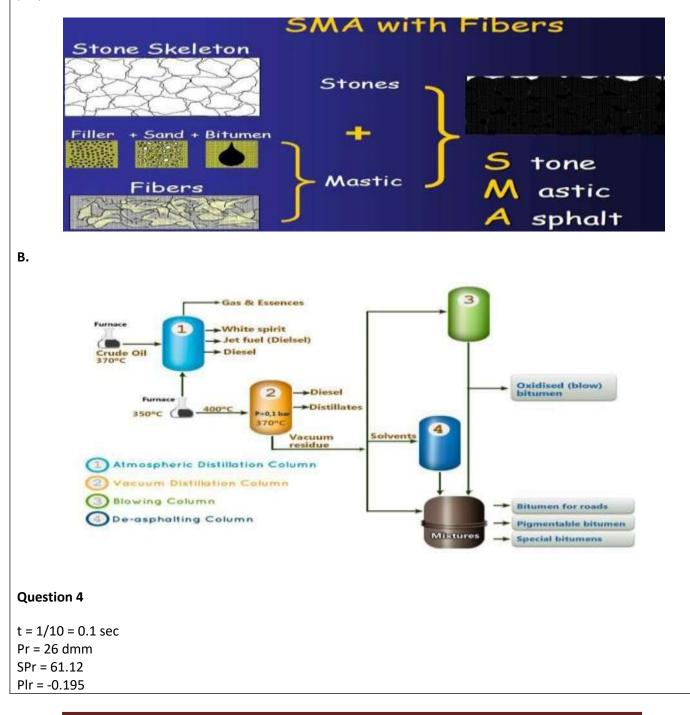
•Medium bitumen content

•Critical that mix is correctly proportioned

•Used for surface only (wearing)

•SMA is a gap-graded HMA that is designed to maximize deformation (rutting) resistance and durability by using a structural basis of stone-on-stone contact

•Because the aggregates are all in contact, rut resistance relies on aggregate properties rather than asphalt binder properties.



Sb = 20.17 MPa

Practical part

Question 1 Ductility: The distance @ which bitumen elongates before it breaks @ a constant temperature. The Flash Point of a bitumen material is the temperature at which the substance momentarily takes fire in the form

of a flash for a second under specified test conditions. The Fire Point of a bitumen material is the lowest temperature at which the materials get ignited and burns on the surface continuously for 5 second under specified test conditions.

Softening point: is the temperature in which bitumen change from solid to liquid.

Question 2

PI = +2.8 and PI = +0.5 by graph

Question 3

Tamprture , quality of lab, type of material, person of working in lab, and location.

GOOD LUCK

Lecturer Name: Miss. Bafreen Chalabi